

First Quarter 2019 Financial Results



Agios Conference Call Participants

Prepared Remarks

Introduction

KENDRAADAMS, Vice President, External Communications & Investor Relations

Business Highlights and TIBSOVO® Commercial Update

JACKIE FOUSE, Ph.D., Chief Executive Officer

Clinical Development Progress

CHRIS BOWDEN, M.D., Chief Medical Officer

First Quarter 2019 Financial Results

ANDREW HIRSCH, Chief Financial Officer & Head of Corporate Development



Forward Looking Statements

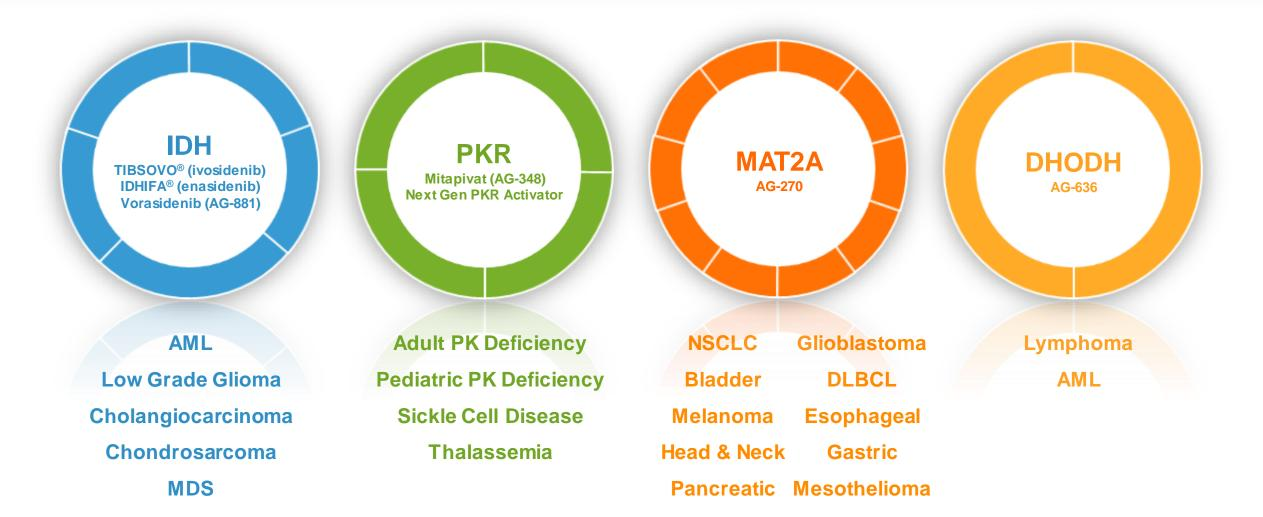
This presentation and various remarks we make during this presentation contain forward-looking statements within the meaning of The Private Securities Litigation Reform Act of 1995. Such forward-looking statements include those regarding Agios' plans, strategies and expectations for its and its collaborator's preclinical, clinical and commercial advancement of its drug development programs including TIBSOVO® (ivosidenib), IDHIFA® (enasidenib), vorasidenib (AG-881), mitapivat, AG-270 and AG-636; the potential benefits of Agios' product candidates; its key milestones for 2019; its plans regarding future data presentations; its financial guidance regarding the period in which it will have capital available to fund its operations; and the potential benefit of its strategic plans and focus. The words "anticipate," "expect," "hope," "milestone," "plan," "potential," "possible," "strategy," "will," and similar expressions are intended to identify forward-looking statements, although not all forward-looking statements contain these identifying words. Such statements are subject to numerous important factors, risks and uncertainties that may cause actual events or results to differ materially from Agios' current expectations and beliefs. For example, there can be no guarantee that any product candidate Agios or its collaborators is developing will successfully commence or complete necessary preclinical and clinical development phases, or that development of any of Agios' product candidates will successfully continue. There can be no guarantee that any positive developments in Agios' business will result in stock price appreciation. Management's expectations and, therefore, any forward-looking statements in this presentation and various remarks we make during this presentation could also be affected by risks and uncertainties relating to a number of other important factors, including: Agios' results of clinical trials and preclinical studies, including subsequent analysis of existing data and new data received from ongoing and future studies; the content and timing of decisions made by the U.S. FDA, the EMA or other regulatory authorities, investigational review boards at clinical trial sites and publication review bodies; Agios' ability to obtain and maintain requisite regulatory approvals and to enroll patients in its planned clinical trials; unplanned cash requirements and expenditures; competitive factors; Agios' ability to obtain, maintain and enforce patent and other intellectual property protection for any product candidates it is developing; Agios' ability to maintain key collaborations, such as its agreements with Celgene and CStone Pharmaceuticals; and general economic and market conditions. These and other risks are described in greater detail under the caption "Risk Factors" included in Agios' public filings with the Securities and Exchange Commission. Any forward-looking statements contained in this presentation and various remarks we make during this presentation speak only as of the date hereof, and Agios expressly disclaims any obligation to update any forward-looking statements, whether as a result of new information, future events or otherwise, except as required by law.

Business and Commercial Updates

Jackie Fouse, Ph.D., Chief Executive Officer

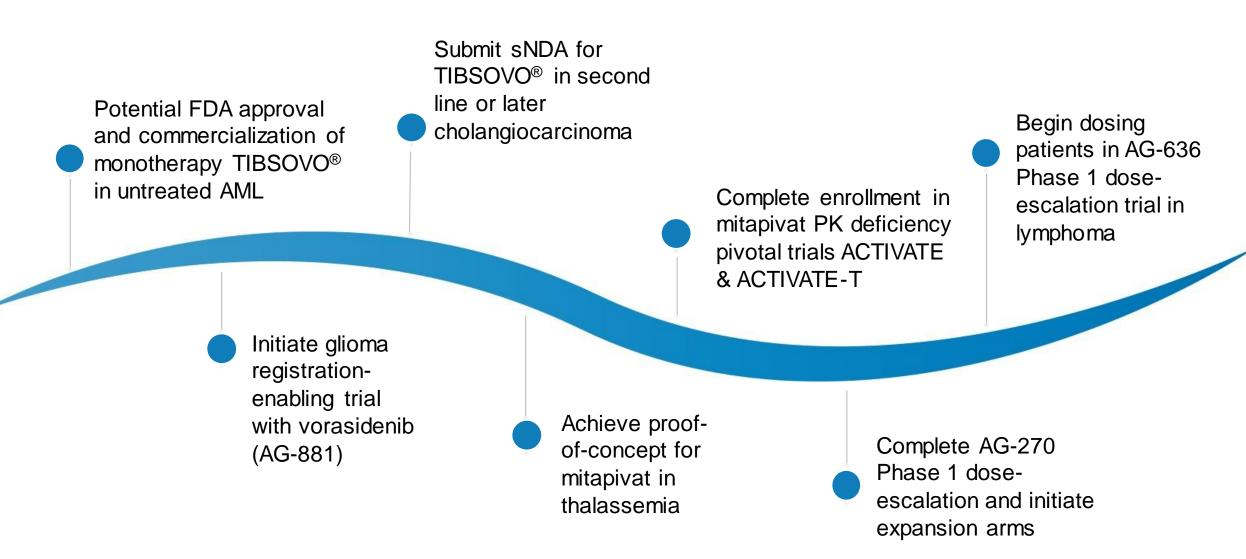


Productive Research & Discovery Engine Has Produced Four Key Targets with Multiple Disease Opportunities





2019 Key Milestones Position Agios for Long-term Value Creation





TIBSOVO® Q1 2019 Performance



\$9.1M Net U.S. Sales of TIBSOVO®



~90% Academic and Community Physicians Testing for IDH1/IDH2 mutations



~15% Increase in Unique Prescribers over Q4 2018



Commercial Team Launch Ready for Potential sNDA Approval in the Frontline



Clinical Development Progress

Chris Bowden, M.D., Chief Medical Officer



What's New Today



Key Business Updates

- Commercial team is launch ready for TIBSOVO® sNDA approval by June 21
- HOVON/AMLSG Phase 3 7+3 combination study initiated
- ACTIVATE-T enrollment increased from 20 to 40 patients
- NIH-sponsored study of mitapivat in sickle cell disease planned to initiate in 2019
- First patient has been dosed in Phase 2 study of mitapivat in thalassemia
- Three planned expansion arms for AG-270 Phase 1 study now initiating in Q3
- Sites are open for the Phase 1 study of AG-636 in lymphoma



ASCO Data Presentations

- Data from first cohort in Phase 1 perioperative study of TIBSOVO® and vorasidenib in recurrent IDH1 mutant low-grade glioma
- Updated data from a Phase 1 study of single agent TIBSOVO® in IDH1 mutant newly diagnosed AML ineligible for standard therapies
- Updated data from the Phase 1 combination study of TIBSOVO® and azacitidine in newly diagnosed AML with an IDH1 mutation



What's Possible for IDHm Patients

NOW

Relapsed/Refractory AML

NEXT

- Newly diagnosed AML ineligible for standard treatment
- 2L Cholangiocarcinoma

FUTURE

- Low Grade Glioma
- IC-eligible frontline AML
- IC-ineligible frontline AML
- MDS
- Chondrosarcoma





Encouraging Phase 1 Data in Combination with Intensive Chemo Supports Label Enabling Phase 3 Study

~50K U.S. and EU Annual Newly Diagnosed AML Patients

IDH1/2m is ~20%

Treated Population


Intensive Therapy ~60-70%

Non-Intensive Therapy ~30-40%

Currently Untreated

PHASE 1 7+3 COMBO DATA

(TIBSOVO® cohort)



- 70% de novo; 30% sAML
- Safety consistent with previously reported data

- 91% CR+CRi/CRp rate for de novo patients (31 of 34)
- 80% CR+CRi/CRp rate for all patients (39 of 49)

NEXT STEPS



HOVON 150 AML / AMLSG 29-18 PHASE 3 STUDY

Trial initiated in Q2 2019

BROAD IST SUPPORT

VYXEOS™ Combination



Compelling Phase 1 Combination Data for Patients Ineligible for Intensive Chemo Suggests Potential to Extend EFS/OS

~50K U.S. and EU Annual Newly Diagnosed AML Patients

IDH1/2m is ~20%

Treated Population

Intensive Therapy

Non-Intensive Therapy ~30-40%

Currently Untreated

PHASE 1 AZACITIDINE COMBO DATA

(TIBSOVO® cohort)

Updated data to be presented at ASCO

- Median age 76 years
- Safety consistent with previously reported data
- 78% ORR (18 of 23)

- 65% CR/CRi/CRp rate (15 of 23)
- 57% CR rate (13 of 23)
- 82% 12-month overall survival rate

NEXT STEPS



AGILE PHASE 3 STUDY

Enrollment Expected to Complete in 2020

BROAD IST SUPPORT

VENCLEXTA® Combination XOSPATA® Combination **BEAT AML Master Trial**



sNDA Provides Potential to Offer Clinical Benefit to Patients with No Current Treatment Options

~50K U.S. and EU Annual Newly Diagnosed AML Patients

IDH1/2m is ~20%

Treated Population

Intensive Therapy ~60-70%

Non-Intensive Therapy ~30-40%

Currently Untreated

PHASE 1 SINGLE AGENT TIBSOVO® DATA

Updated data to be presented at ASCO

- Median age 76.5 years
- 79% sAML; 41% prior HMA
- Safety consistent with single agent data

- 58% ORR (19 of 33)
- 42% CR+CRh rate (14 of 33)
- 67% CR+CRh patients remain in response at 12 months

NEXT STEPS



sNDA accepted February 2019 PDUFA date set for June 21, 2019



Registration-Enabling Phase 3 Cholangiocarcinoma Study Fully Enrolled; Plan to File sNDA by Year-end



Global Phase 3 Previously Treated Advanced IDH1m Cholangiocarcinoma (no more than 2 prior therapies)

Ivosidenib Arm 500mg 2:1 **Double Blind** Randomization (n=186)**Placebo Arm**

Primary Endpoint: PFS

Crossover at time of progression

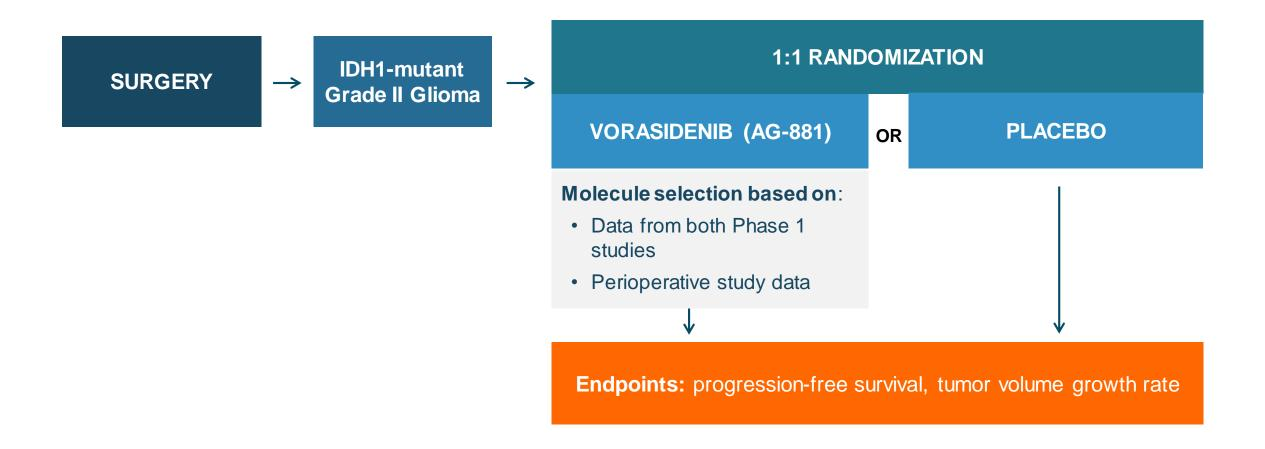
Secondary Endpoints: OS, ORR, safety, QoL

The study has 96% power to detect a hazard ratio of 0.5 with a one-sided alpha of 0.025

ClinicalTrials.govIdentifier: NCT02989857



Pivotal Path in WHO Grade II Glioma: Aim to Delay Progression to Chemotherapy and/or Radiotherapy

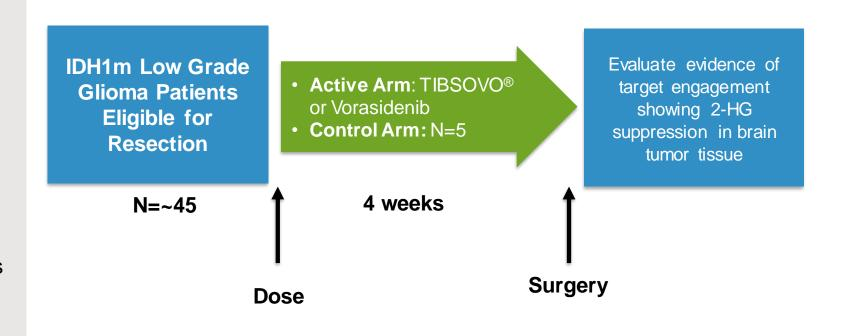




Phase 1 Perioperative Study with TIBSOVO® and Vorasidenib Evaluating Evidence of Target Engagement

Study Objectives:

- Determine amount of drug penetration in the brain
- Confirm magnitude of IDHm target engagement as measured by 2HG levels in brain tumor tissue (pre-clinically 85% seen with TIBSOVO® & 98% with vorasidenib)
- Assess impact of IDHm inhibition on differentiation and epigenetic profiles in tumor tissue
- Assess the safety of both molecules



ClinicalTrials.govIdentifier: NCT03343197



What's Possible with PKR Activators

NOW

Adult PK Deficiency

NEXT

- Thalassemia
 - First patient dosed in Phase 2 study

FUTURE

- Pediatric PK Deficiency
- Sickle Cell Disease
 - NIH-sponsored study to initiate in 2019





Mitapivat Path to Approval: Potential First Disease-Modifying

Therapy for Adult PK Deficiency



Goal to complete enrollment in 2019

NTD

TD

ACTIVATE

- ~80 patients treated for 6 months
- Primary endpoint:
 portion of patients
 achieving 1.5 g/dL Hb
 increase over multiple
 visits

ACTIVATE-T

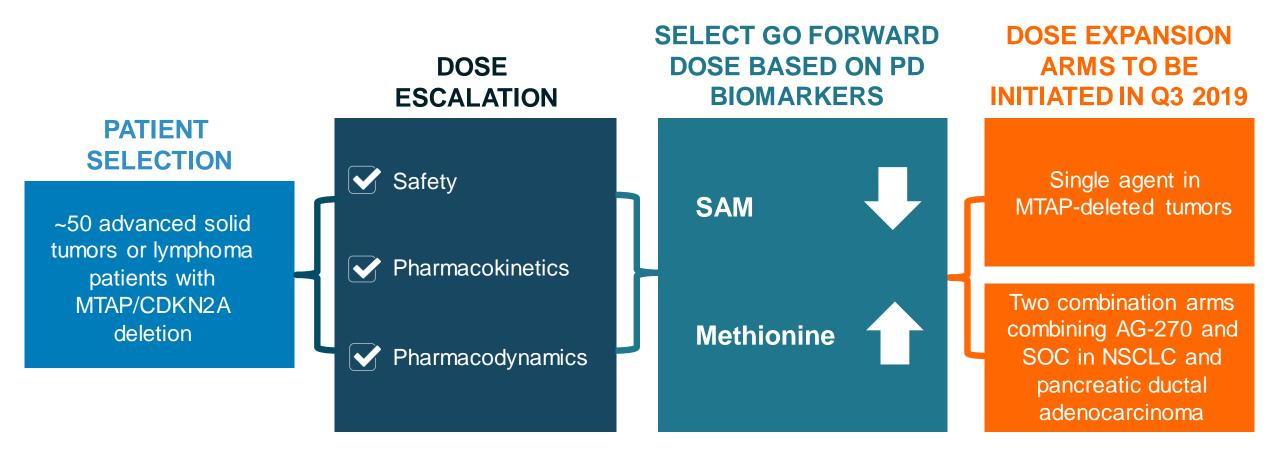
- ~40 patients, minimum of 6 transfusions 1 year before enrollment
- Primary endpoint: reduction in transfusion burden over 6 months compared to patient's transfusion history



- Disease awareness
- Improving path to diagnosis
- Patient voice



Advancing AG-270 to Next Phase of Clinical Development



ClinicalTrials.govIdentifier: NCT03435250



Phase 1 Study of DHODH Inhibitor AG-636 in Lymphoma

DHODH catalyzes a critical step in pyrimidine biosynthesis **Dihydroorotate DHODH Orotate UMP RNA/DNA** biosynthesis

LYMPHOMA

Phase 1 Study in Treatment Refractory Lymphoma Sites Open and Screening Patients

Dose Escalation

- Determine MTD
- PK and PD to guide dose and schedule
- Safety and tolerability
- Evaluation of anti-lymphoma activity

Dose Expansion

- Confirm safety of Phase 2 dose
- Further assessment of anti-lymphoma activity

ACUTE MYELOID LEUKEMIA

Phase 1 Study in Treatment Refractory AML Planned



First Quarter 2019 Financial Results

Andrew Hirsch, Chief Financial Officer and Head of Corporate Development



First Quarter 2019 Financial Results

Statement of Operations	Three Months Ended 3/31/19	Three Months Ended 3/31/18
Total Revenue	\$30.2M	\$8.8M
Collaboration Revenue TIBSOVO® Net Sales Royalty Revenue	18.9M 9.1M 2.2M	7.3M 1.4M
Cost of Sales	0.3M	
Research & Development Expense	95.6M	78.2M
Selling, General & Administrative Expense	31.8M	24.6M

Balance Sheet	3/31/19	12/31/18
Cash, Cash Equivalents and Marketable Securities	\$707.8M	\$805.4M



Q&A

